



3FM12H (6V12Ah)

LONGWAY® 3FM12H specially designed for high efficient discharge application .Its characteristics are high energy density , small footprint and high discharge efficiency . It can be used for more than 260 cycles at 100% discharge in cycle service , up to 10 year in standy service. As with all **LONGWAY®** batteries, all are rechargeable highly efficient, leak proof an maintenance free.







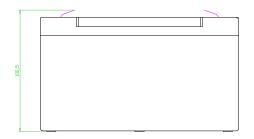


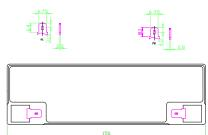



Specifications:

Specifications.					
Cells per Unit	3				
Normal Voltage	6V				
Capacity	12Ah@20Hr-rate to 1.75V per cell@25°C				
Weight	Approx. (1.85±3%)kg(4.08lbs)				
Maximum Discharge Current	120A(5sec)				
Internal Resistance	Approx. 13mΩ full charged @25°C				
Operating Temperature Range	Discharge: -20°C~60°C				
	Charge: 0°C~50°C				
	Storage: -20°C~60°C				
Nominal Operating Temperature Range	25°C±3°C				
Float Charging Voltage	6.75~6.9VDC/unit Average @25°C				
Maximum Charging Current	3.6A				
Equalization and Cycle Service	7.20V~7.50VDC/unit Average @ 25°C				
Self Discharge	LONGWAY Valve Regulated Lead Acid (VRLA) batteries can be stored				
	for more than 6 months at 25°C. Self-discharge ratio less than 3%				
	per month at 25°C. Please charge batteries before using.				
Terminal	F1(0.187)/F2(0.250)				
Container Material	ABS(UL94-HB)				
	*Flammability resistance of (UL94-V0) can be available upon request				

Dimensions: L151*W50*H94(TH100)mm







Constant Current Discharge Characteristics (A, 25℃)

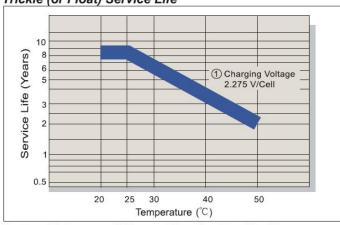
F.V/TIME	5min	8min	10min	15min	20min	30min	60min	90min
4.80	55.0	40.8	30.6	26.9	20.52	15.30	8.40	6.00
4.95	53.6	39.8	29.8	26.3	20.07	14.92	8.32	5.94
5.10	52.2	38.8	28.8	25.1	19.19	14.61	8.06	5.79
5.25	50.0	37.2	28.0	24.7	18.98	14.23	7.81	5.76
5.40	46.2	34.3	25.9	23.1	18.16	13.62	7.56	5.52

Constant Power Discharge Characteristics (Watt, 25℃)

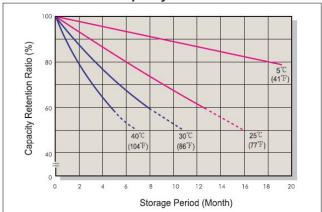
F.V/TIME	5min	8min	10min	15min	20min	30min	60min	90min
4.80	298	222	176.3	148.0	115.7	89.5	49.6	35.6
4.95	293	216.0	171.8	144.7	113.2	87.3	49.1	35.3
5.10	288	210.5	165.7	138.4	108.2	85.5	47.7	34.4
5.25	279	202.0	161.3	136.1	107.1	83.2	46.2	34.2
5.40	263	186.1	148.9	127.3	102.4	79.7	44.7	32.8



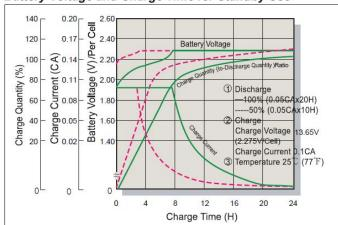
Trickle (or Float) Service Life



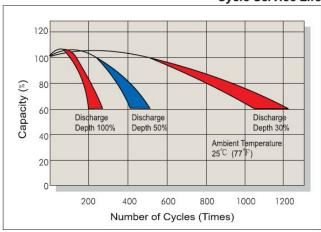
Capacity Retention Characteristic



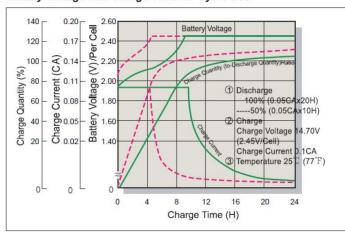
Battery Voltage and Charge Time for Standby Use



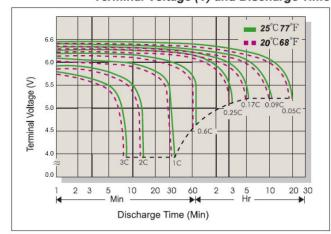
Cycle Service Life



Battery Voltage and Charge Time for Cycle Use



Terminal Voltage (V) and Discharge Time



Charging Procedures

Application	CI	Max. Charge			
Application	Temperature	Set Point	Allowable Range	Current	
Cycle Use	25°C(77°F)	2.45	2.40~2.50	0.3C	
Standby	25°C(77°F)	2.275	2.25~2.30		

Discharge Current VS. Discharge Voltage

Final Discharge Voltage V/cell	1.75	1.70	1.65	1.60
Discharge	0.2C>(A)	0.2C<(A)	0.5C<(A)	(A)>1.0C
Current (A)	0.2C / (A)	<0.5C	<1.0C	(A)>1.0C

KaiYing Power Supply & Electrical Equip Co., Ltd.

Address: KaiYing Industrial Park, ChengXiang Town, Anxi, Quanzhou, Fujian China

Tel:86-595-68782266 Fax: 86-0595-68782222

Website: www.longwaybattery.com Email: Sales@longwaybattery.com

KY-IOP-HR6-12 AO. March 2015